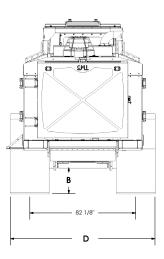
SWI

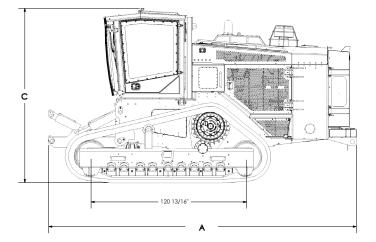
C500

SPECIFICATIONS

| ENGINE | |
|--------------------------|--------------------------------------|
| Manufacturer & Model | Cummins x15 Tier 4 stage 5 |
| Cylinders & Displacement | 6 cylinders / 912 po CID (14.9 L) |
| Max power (SAE 1995) | 500 hp (372 kW) @ 1800 RPM |
| Net Peak Torque | 1 700 ft·lbf (2 305 Nm) |
| Fan | Automatic variable pitch, reversible |
| HYDRAULICS | |
| Pump System | 4 |
| Filtration | 10 Microns |
| ELECTRICAL | |
| Voltage | 12 Volts |
| Standard Light | 8 LED type (4 Front, 2 Side, 2 Rear) |
| SERVICEABILITY | |
| Fuel Tank | 215 gal US (814 L) |
| Hydraulic Reservoir | 102 gal US (385 L) |
| Cooling System | 18 gal US (68 L) |

| UNDERCARRIAGE & GROUND PRESSURE | |
|---|---|
| Chain Type & Size | Seal and Lube, D-6N with an elevated final drive design |
| Track Shoe & Rollers | 30 in (762 mm) single grouser with mud hole, dozer type rollers. 34 in (864 mm) pads optional. |
| Ground Pressure (Crawler only, 30 in pads) | 6.22 psi (0.44 kg/cm²) |
| Weight (Crawler only, 30 in pads) | 46 925 lb (21 285 kg) |
| TOP SPEED | |
| Motor | Two speed hydraulic motors |
| Speed | Variable speed from 0 to 5.2 mph (0 to 8.4 km/h) |
| STANDARD CHARACTERISTICS | |
| Push button cab lift with manual override Backup camera AM/FM/Bluetooth radio | - Hydraulic oil filler pump - Air suspension seat - ROPS/FOPS/OPS Certification - 12 Volts DC outlet |





MACHINE DIMENSIONS

- A Overall Length: 238.81 in (607 cm)
- B Ground Clearance: 20.0625 in (50.95 cm)
- C Overall Height: 135.375 in (343.87 cm)
- D Overall width, 30 in (762 mm) pads: 112.125 in (284.8 cm)
- E Mulching head overall width: 120.9 in (307.09 cm)
- (E-2F) Mulching head working width: 102.2 in (259.59 cm)

CMI Mulching inc. 1200 Chemin Herman-Lavigne | Saint-Cyrille-De-Wendover, QC, Canada J1Z 1S4 819 397-2288 | www.cmimulching.com

C.M.I. reserves the right to change specifications, design and price of products described in this literature without notice. C.M.I. and C500 are registered trademarks of C.M.I. Danri inc. Printed in Canada.






PERFORMANCE | RELIABILITY | SIMPLICITY

C500

NEW CAB



DATA ACCESS AND DIAGNOSTIC

12 VOLTS DC OUTLET




PUSH BUTTON CAB TILT FOR EASY ACCESS TO COMPONENTS & HYDRAULIC OIL FILLING PUMP

1

AM/FM/BLUETOOTH RADIO

AIR SUSPENSION SEAT

PRESSURISED CABIN WITH INTEGRATED HEAVY DUTY PRE-CLEANER



GREAT VISIBILITY

PERSONALIZED CONFIGURATION: CONFIGURE WITH S400 STUMP GRINDER OR THE TYPE OF MULCHING HEAD THAT FITS YOUR APPLICATION BEST HIGH PITCH OSCILLATION FOR GREAT HANDLING & COMFORT IN DIFFICULT TERRAIN

CM

HEAVY DUTY TRACK FRAME COMPONENTS THAT HAVE BEEN PROVEN FOR DECADES IN THE PIPELINE INDUSTRY

FULL ROCK GUARD PROTECTION



HIGH EFFICIENCY COOLING PACKAGE WITH COARSE FINS FOR EASY CLEANING

HEAVY DUTY REAR BUMPER WITH INTEGRATED TOOL BOX

HIGH DRIVE TO KEEP MOVING PARTS AWAY FROM DIRT



