TECHNICAL SPECS

Schäffer Model 2630 T SLT

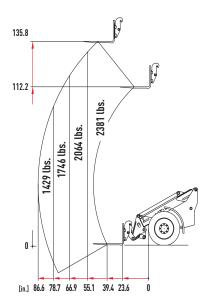
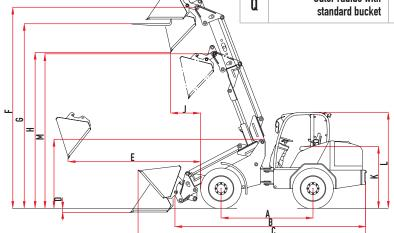


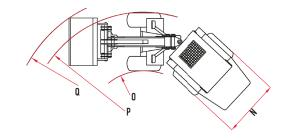
Diagram refers to the lift capacity in relation to the boom extension, when used with forks on stable ground (according EN 474-3)

	DIMENSIONS	2630 T SLT
A	Wheelbase	6 ft 2.8 in
В	Chassis length	12 ft 7.6 in
C	Overall length with standard bucket	15 ft 1.1 in
D	Digging depth	3.5 in
E	Forward reach	5 ft 1.8 in
F	Max. bucket pivot height	12 ft 2.5 in
G	Loading height with pallet fork	11 ft 4.6 in
Н	Max. dumping height	9 ft 10.5 in
I	Front end height	5 ft 2.2 in
J	Dumping depth	2 ft 8.3 in
K	Seat height	3 ft 1.6 in
L	Cab height	6 ft 6 in
M	Swivelling point, telescopic arm retracted	10 ft 2 in
N	Overall width	55.5 – 62.6 in
0	Inner turning radius	4 ft 2.8 in
Р	Outer turning radius	8 ft 11.9 in
Q	Outer radius with standard bucket	9 ft 11.7 in

TECHNICAL DATA	2630 T SLT
Engine	3-cyl. diesel engine Kubota D1703-M-Di, 25 hp (18.5 kW)
Traction hydraulics	Hydrostatic-automotive, HTF (High Traction Force)
Service braking system	Combined brake hydrostatic and multi-disc brake
Parking brake	Multi-disc brake running in oil bath
Working hydraulics output/pressure	Delivery rate: 10 GPM Operating pressure: 2,900 psi
Steering	Hydraulic articulated pendulum steering
Operating weight	6,206 lbs with cab
Lifting capacity	3,527 lbs
Tipping load, straight *1	2,932 lbs
Axles	Original Schäffer axles, 6-hole rim; Option: automatic slip-control differential
Speed	12.4 mph in 2 gears switchable under load
Electric system	Operating voltage: 12 V
Fill quantities	Fuel: 10.1 gal Hydraulic oil: 7.9 gal
Sound pressure level LpA	82 dB(A)

¹¹ Boom horizontal, not extended with pallet fork (acc. To ISO 14397) Tire dimensions and additional equipment can change the operating weight, tipping load, and payload.





Wheel Options (Standard tire option highlighted in yellow)

DIMENSION	LOADER WIDTH (in)*	TREAD OPTIONS
31x15.5-15	55.5 - 62.6	AS Farmer, SKD





